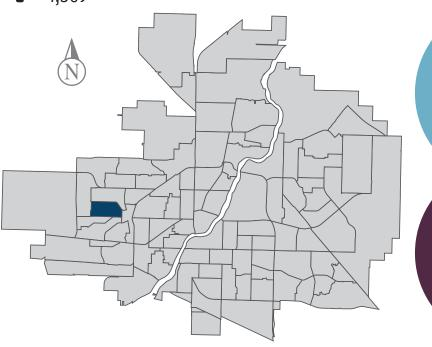
Pacific Heights

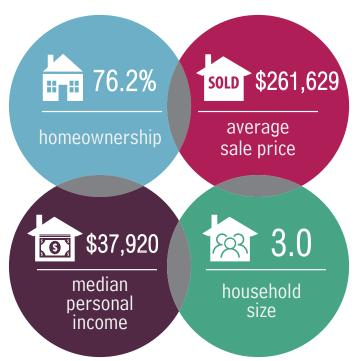
MUNICIPAL WARD 3

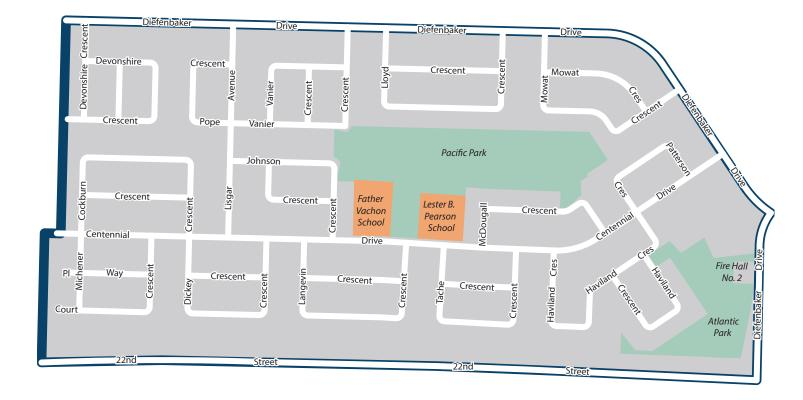


Population 4,509

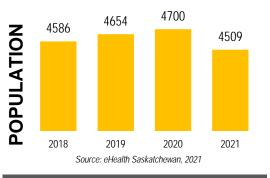


COMMUNITY QUICK FACTS





PACIFIC HEIGHTS





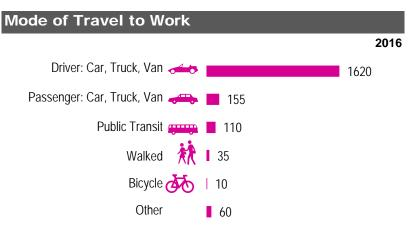
Ethnic Diversity

* Higher number indicates greater diversity	2016
Pacific Heights	0.64
Saskatoon	0.45

Source: 2016 Census

Mother Tongue

Top Languages	2016
English	3360
Tagalog (Pilipino, Filipino)	205
Ukrainian	90
Vietnamese	65
Urdu	55



Source: 2016 Census Long Form

Registered Vehicles		
	2019	2020
Total (LV & PV)	2582	2658
Per Person	0.6	0.6
Saskatoon Per Person	0.6	0.7
LV - light vehicles (commercial & private) PV - private passenger vehicle		Source: SGI
Education Level		
		2016
No Certificate/diploma/degree		665
High school certificate or equivalent		1110
Apprentice/trades certificate/diploma		300
College/CEGEP/non-university cert./dipl.		600
University diploma or degree		485
Source: 2016 Census Long Form		
Postsecondary Enrolment		
2018	2019	2020

University of Saskatchewan Source: Saskatchewan Polytechnic Administrative Office and University of Saskatchewan Registrar's Office

66

87

77

89

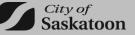
40

86

Enrolment by School

Saskatchewan Polytechnic

				ł
P- Saskatoon Public School	S - Greater Saskatoon Catholic Schools			
	2018	2019	2020	
Father Vachon School (s)	362	384	356	
Lester B. Pearson School (p)	275	252	284	



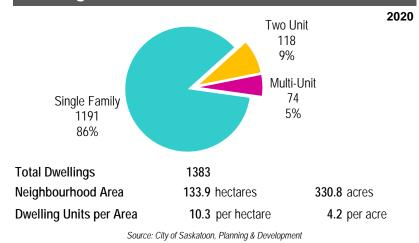
Household Structure

	2016
One-family households	1085
Multiple-family households	45
Non-family households	255
Total lone-parent families	260
Total households	1380
Household size	3

Source: 2016 Census

2016

Dwelling Unit Count



Age of Dwelling

Before 1960	4%	
1961-1980		85%
1981-1990	5%	
1991-2000	0%	
2001-2005	1%	
2006-2010	1%	
2011-2016	5%	

Source: 2016 Census

Housing Affordability

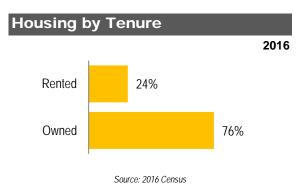
Median Multiple	2019	2020
Saskatoon	4.11	3.98
Pacific Heights	3.14	3.20

Note: Median Multiple of 3.0 & under is rated as "affordable"

Source: City of Saskatoon, Assessment & Taxation and RBC Economics Research

Housing Costs

	2016
Average Owner's Major Payments	\$1,177
Average Gross Rent	\$1,215
Source: 2016 Census	



Real Estate Sales				
2020	No. of Sales	Average Price		
Condo Townhouse	0	\$	-	
High Rise Apt Condo	0	\$	-	
Low Rise Apt Condo	0	\$	-	
Semi-detached	1	\$	365,000	
Semi-detached - two titles	1	\$	170,000	
Single Family Dwelling	49	\$	261,390	
Source: City of S	askatoon, Assessment & Taxation			

Park Space		
2021	Hectares	Acres
Total Park Area	14.0	34.6
Population per Park Area	321.6	130.2

Park Type: N - Neighbourhood D - District MD - Multi-district SU- Special Use I - Industrial

Atlantic	D	4.1	10.1
Pacific	Ν	9.9	24.6

Source: City of Saskatoon, Planning & Development

PACIFIC HEIGHTS

Voter	Turn-out ('	%)
Provincial	2007	69%
Federal	2008	49%
Civic	2009	23%
Federal	2011	52%
Provincial	2011	51%
Civic	2012	26%
Federal	2015	71%
Provincial	2016	34%
Civic	2016	30%
Federal	2019	69%
Provincial	2020	46%
Civic	2020	20%

Licensed Home-Based Businesses

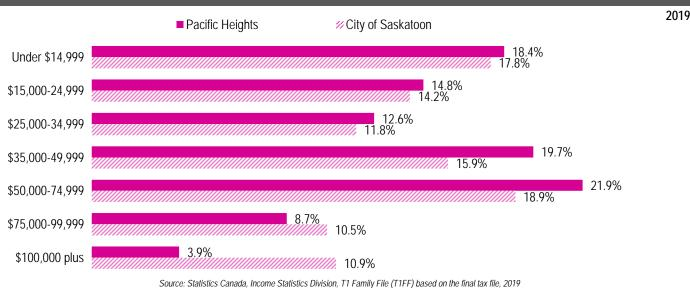
		2019	2020		
	Saskatoon	4958	5280		
Pad	cific Heights	66	71		
	Source: City of Sa	rce: City of Saskatoon, Business License Program			
Labour Force					
			2019		
	Pacifi	c Heights	Saskatoon		
Labour Force Participation Rate		69.1%	70.1%		
Economic Dependency Ratio		24.0%	17.3%		
Median Total Income (personal)		\$37,920	\$40,670		
Provincial Index of Median Income (base=10	0)	96.90	103.90		
Canadian Index of Median Income (base=100))	100.60	107.80		

Source: Statistics Canada, Income Statistics Division, T1 Family File (T1FF) based on the final tax file, 2019

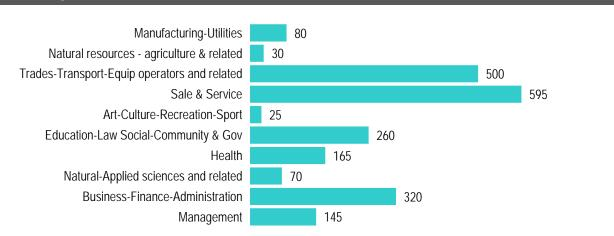
2016

Source: City of Saskatoon, City Clerk's office; Elections Saskatchewan; and Elections Canada

Personal Income



Major Occupation



Source: 2016 Census