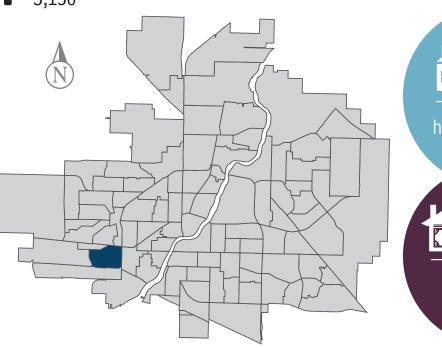
Montgomery Place

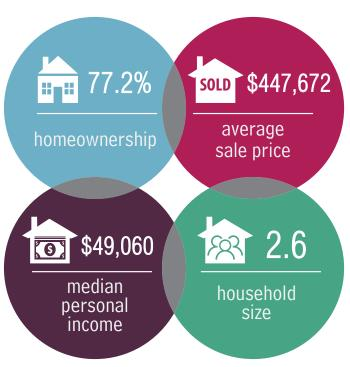
MUNICIPAL WARD 2



Population 3,150

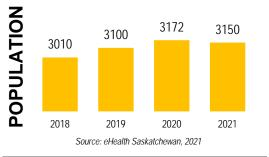


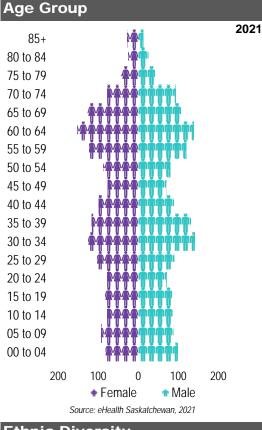
COMMUNITY QUICK FACTS





MONTGOMERY PLACE





Ethnic Diversity

* Higher number indicates greater diversity	2016
Montgomery Place	0.25
Saskatoon	0.45

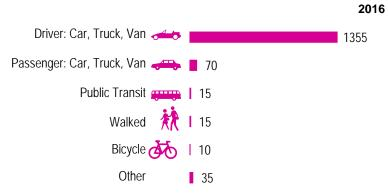
Source: 2016 Census

//0	ur	ier	10	ng	ue	
'nn	T	ano	mau	20		

Ν

Top Languages	2016
English	2475
French	60
Spanish	45
Ukrainian	40
Bengali	30

Mode of Travel to Work



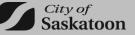
Source: 2016 Census Long Form

Registered Vehicles	5		
Registered Venicies			
		2019	2020
Total (LV & PV)		2403	2459
Per Person		0.8	0.8
Saskatoon Per Person		0.6	0.7
LV - light vehicles (commercial & private) PV - private passe	enger vehicle		Source: SGI
Education Level			
			2016
No Certificate/diploma/degree			310
High school certificate or equivalent			720
Apprentice/trades certificate/diploma			315
College/CEGEP/non-university cert./dipl.			430
University diploma or degree			535
Source: 2016 Cens	us Long Form		
Postsecondary Enrolment			
	2018	2019	2020
Saskatchewan Polytechnic	33	36	24
University of Saskatchewan	109	101	88

Source: Saskatchewan Polytechnic Administrative Office and University of Saskatchewan Registrar's Office

Enrolment by School

		L	
P- Saskatoon Public School	S - Gre	eater Saskatoon	Catholic Schools
	2018	2019	2020
Montgomery School (p)	291	288	277
St. Dominic School (s)	153	179	177



Average Price

\$ \$

\$

\$

\$

\$

390,038

_

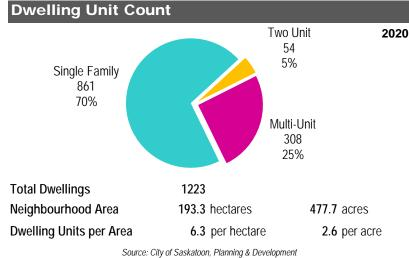
-

_

474,273

Household Structure

	2016
One-family households	835
Multiple-family households	20
Non-family households	225
Total lone-parent families	120
Total households	1080
Household size	2.6



Source: 2016 Census

Age of Dwelling

Before 1960	21%	
1961-1980		42%
1981-1990	15%	
1991-2000	5%	
2001-2005	2%	
2006-2010	1%	
2011-2016	14%	

Source: 2016 Census

Housing Affordability

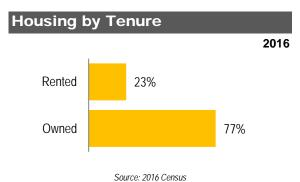
Median Multiple	2019	2020
Saskatoon	4.11	3.98
Montgomery Place	5.09	4.74

Note: Median Multiple of 3.0 & under is rated as "affordable"

Source: City of Saskatoon, Assessment & Taxation and RBC Economics Research

Housing Costs

	2016
Average Owner's Major Payments	\$1,339
Average Gross Rent	\$1,273
Source: 2016 Census	



Source: City of Saskatoon, Planning & Development

High Rise Apt Condo 0 Low Rise Apt Condo 0 Semi-detached 0

Source: City of Saskatoon, Assessment & Taxation

No. of Sales

12

0

26

Park Space		
2021	Hectares	Acres
Total Park Area	6.2	15.3
Population per Park Area	509.8	206.3

Park Type: N - Neighbourhood D - District MD - Multi-district SU- Special Use I - Industrial

Gougeon	Ν	0.9	2.3
Lt Colonel D Walker	Ν	0.8	1.9
Lt General GG Simonds	Ν	1.1	2.8
Montgomery	Ν	3.4	8.3

Real Estate Sales

Condo Townhouse

Semi-detached - two titles

Single Family Dwelling

2020

2016

MONTGOMERY PLACE

75%

60%

36%

62%

62%

42%

80%

47%

46%

76%

57%

30%

Licensed Home-Based Businesses

Licensed Home-Based Businesses			
		2019	2020
S	askatoon	4958	5280
Montgome	ery Place	93	97
Source: City of Saskatoon, Business License Program			
Labour Force			
			2019
	Montgo	mery Place	Saskatoon
Labour Force Participation Rate		72.2%	70.1%
Economic Dependency Ratio		15.7%	17.3%
Median Total Income (personal)		\$49,060	\$40,670
Provincial Index of Median Income (base=100)		125.30	103.90
Canadian Index of Median Income (base=100)		130.10	107.80

Source: Statistics Canada, Income Statistics Division, T1 Family File (T1FF) based on the final tax file, 2019

2016

Source: City of Saskatoon, City Clerk's office; Elections Saskatchewan; and Elections Canada

Personal Income

Voter Turn-out (%)

2007

2008

2009

2011

2011

2012

2015

2016

2016

2019

2020

2020

Provincial

Federal

Federal

Provincial

Civic

Civic

Civic

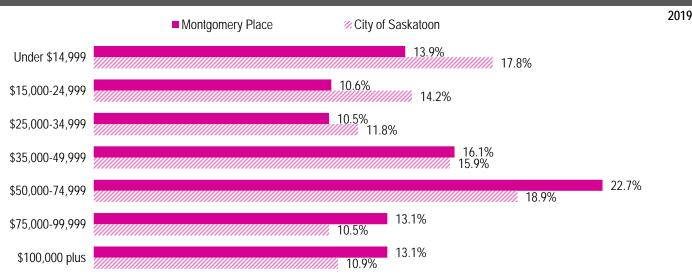
Civic

Federal

Provincial

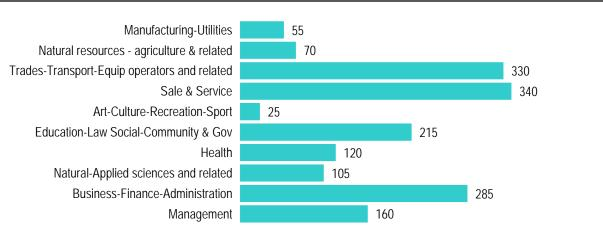
Federal

Provincial



Source: Statistics Canada, Income Statistics Division, T1 Family File (T1FF) based on the final tax file, 2019

Major Occupation



Source: 2016 Census