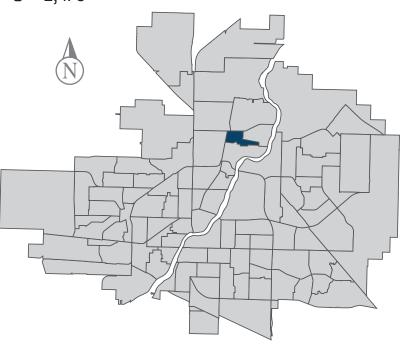
Lawson Heights Urban Centre

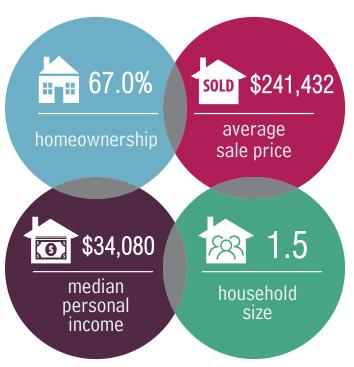
MUNICIPAL WARD 5

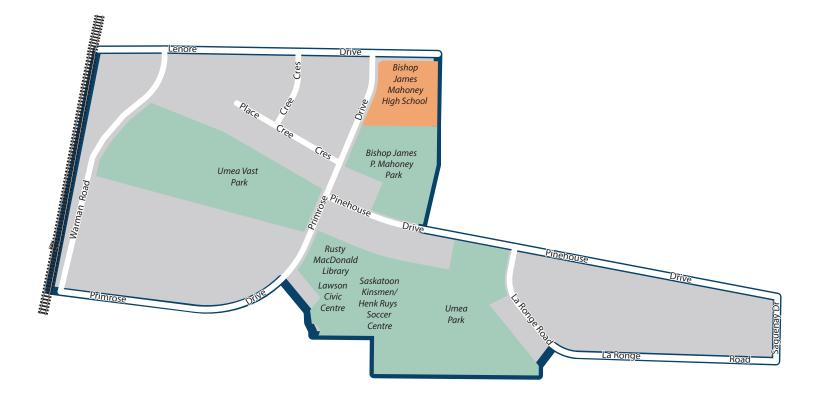


Population 1,475

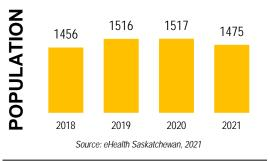


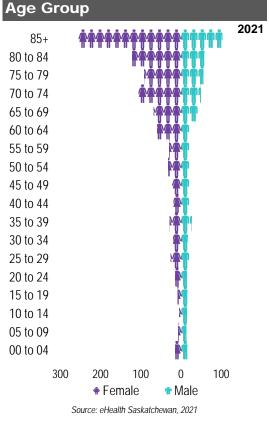
COMMUNITY QUICK FACTS





LAWSON HEIGHTS URBAN CENTRE





Ethnic Diversity

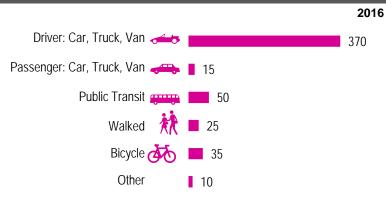
* Higher number indicates greater diversity	2016
Lawson Heights Urban Centre	0.12
Saskatoon	0.45

Source: 2016 Census

10	tr	her	Tongue	
n	T	ana	112006	

Top Languages	2016
English	930
German	335
French	45
Gujarati	30
Ukranian	20

Mode of Travel to Work



Source: 2016 Census Long Form

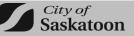
Registered Vehicles			
	2019	2020	
Total (LV & PV)	906	964	
Per Person	0.6	0.6	
Saskatoon Per Person	0.6	0.7	

LV - light vehicles (commercial & private) PV - private passenger vehicle Source: SGI **Education Level** 2016 No Certificate/diploma/degree 385 High school certificate or equivalent 370 Apprentice/trades certificate/diploma 95 College/CEGEP/non-university cert./dipl. 295 University diploma or degree 320 Source: 2016 Census Long Form **Postsecondary Enrolment** 2018 2019 2020 Saskatchewan Polytechnic 9 12 13 University of Saskatchewan 20 17 28

Source: Saskatchewan Polytechnic Administrative Office and University of Saskatchewan Registrar's Office

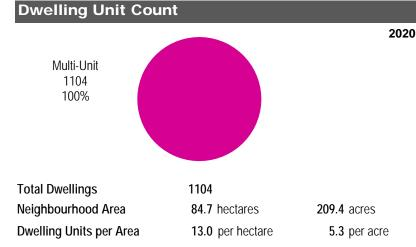
Enrolment by School

S - Greater Saskatoon Catholic Schools		
2018	2019	2020
629	674	686
	2018	2018 2019



Household Structure

	2016
One-family households	390
Multiple-family households	10
Non-family households	600
Total lone-parent families	25
Total households	1000
Household size	1.5
Source: 2016 Census	



Source: City of Saskatoon, Planning & Development

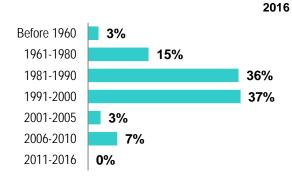
Real Estate Sales			
2020	No. of Sales	Avera	ge Price
Condo Townhouse	16	\$	293,269
High Rise Apt Condo	0	\$	-
Low Rise Apt Condo	22	\$	203,732
Semi-detached	0	\$	-
Semi-detached - two titles	0	\$	-
Single Family Dwelling	0	\$	-
Source: City of Saskatoon, Assessment & Taxation			

Park Space				
2021	Hectares	Acres		
Total Park Area	28.4	70.1		
Population per Park Area	52.0	21.0		

Park Type: N - Neighbourhood D - District MD - Multi-district SU- Special Use I - Industrial

Bishop James P Mahoney	D	4.2	10.3
Umea	Ν	14.6	36.1
Umea Vast	MD	9.6	23.7

Age of Dwelling



Source: 2016 Census

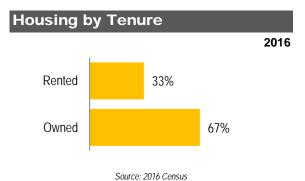
Housing Affordability

Median Multiple	2019	2020
Saskatoon	4.11	3.98
Lawson Heights Urban Centre	4.00	2.57
Note: Median Multiple of 3.0 & under is rated as "affordable"		

Source: City of Saskatoon, Assessment & Taxation and RBC Economics Research

Housing Costs

	2016
Average Owner's Major Payments	\$1,034
Average Gross Rent	\$1,104
Source: 2016 Census	



Source: City of Saskatoon, Planning & Development

LAWSON HEIGHTS URBAN CENTRE

Voter T	urn-out (%)		Licensed Home-Based Businesse
Provincial	2007	79%	
Federal	2008	64%	Saskat
Civic	2009	19%	Lawson Heights Urban Ce
Federal	2011	52%	Source: C
Provincial	2011	63%	Labour Force
Civic	2012	20%	
Federal	2015	79%	Lawson Height
Provincial	2016	49%	Labour Force Participation Rate
Civic	2016	18%	Economic Dependency Ratio
Federal	2019	81%	Median Total Income (personal)
Provincial	2020	51%	Provincial Index of Median Income (base=100)
Civic	2020	30%	Canadian Index of Median Income (base=100)

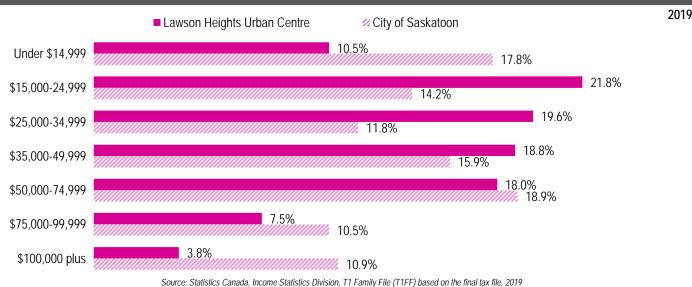
	2019	2020
Saskatoon	4958	5280
Lawson Heights Urban Centre	15	15
Source: City of Saskatoon, Business License Program		
Labour Force		
		2019
Lawson Heights Urba	n Centre	Saskatoon
Labour Force Participation Rate	37.8%	70.1%
Economic Dependency Ratio	89.2%	17.3%
Median Total Income (personal)	\$34,080	\$40,670
Provincial Index of Median Income (base=100)	87.00	103.90
Canadian Index of Median Income (base=100)	90.40	107.80

Source: Statistics Canada, Income Statistics Division, T1 Family File (T1FF) based on the final tax file, 2019

2016

Source: City of Saskatoon, City Clerk's office; Elections Saskatchewan; and Elections Canada

Personal Income



Major Occupation

Manufacturing-Utilities 10 Natural resources - agriculture & related 0 Trades-Transport-Equip operators and related 85 Sale & Service 155 Art-Culture-Recreation-Sport 30 Education-Law Social-Community & Gov 50 Health 35 Natural-Applied sciences and related 35 **Business-Finance-Administration** 105 25 Management

Source: 2016 Census