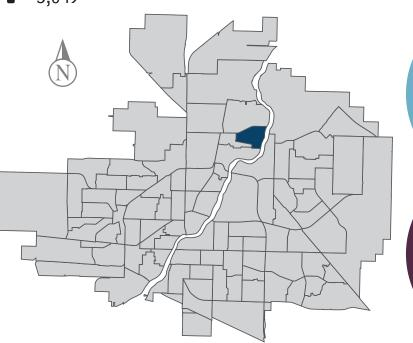
# Lawson Heights

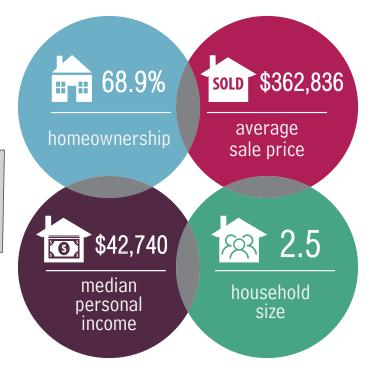
## MUNICIPAL WARD 5



Population 5,049

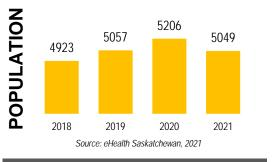


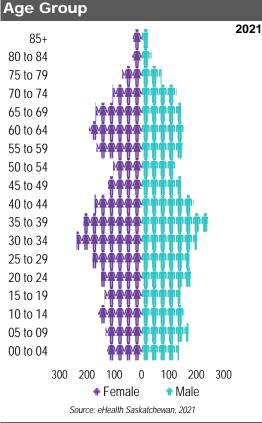
### **COMMUNITY QUICK FACTS**





## LAWSON HEIGHTS





#### **Ethnic Diversity**

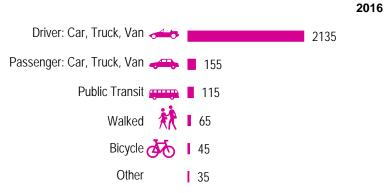
* Higher number indicates greater diversity	2016
Lawson Heights	0.45
Saskatoon	0.45

Source: 2016 Census

Mother Tongue
---------------

_	
Top Languages	2016
English	3380
Gujarati	245
Tagalog (Pilipino, Filipino)	120
German	75
Ukrainian	75
Punjabi (Panjabi)	75
French	70
6 001/ 0	

#### Mode of Travel to Work



Source: 2016 Census Long Form

Registered Vehicles			
		2019	2020
Total (LV & PV)		3186	3341
Per Person		0.6	0.6
Saskatoon Per Person		0.6	0.7
LV - light vehicles (commercial & private) PV - private passe	nger vehicle		Source: SGI
Education Level			
			2016
No Certificate/diploma/degree			430
High school certificate or equivalent			1015
Apprentice/trades certificate/diploma			335
College/CEGEP/non-university cert./dipl.			775
University diploma or degree			1200
Source: 2016 Censu	us Long Form		
Postsecondary Enrolment			
	2018	2019	2020
Saskatchewan Polytechnic	83	86	87
University of Saskatchewan	186	190	187

Source: Saskatchewan Polytechnic Administrative Office and University of Saskatchewan Registrar's Office

#### **Enrolment by School**

P- Saskatoon Public School	S - Greater Saskatoon Catholic Schools		
	2018	2019	2020
Lawson Heights School (p)	221	223	236
St. George School (s)	241	246	223

Source: Saskatoon Public School Division & Greater Saskatoon Catholic Schools



**Average Price** \$ 309,594

#### Household Structure

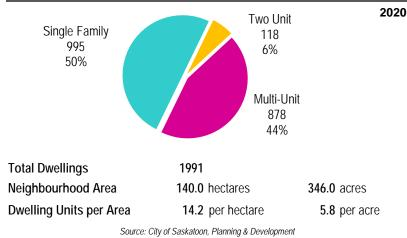
	2016
One-family households	1245
Multiple-family households	20
Non-family households	510
Total lone-parent families	195
Total households	1785
Household size	2.5

#### Dwelling Unit Count

**Real Estate Sales** 

Condo Townhouse

2020



Source: 2016 Census

2016

#### Age of Dwelling

Before 1960	1%			
1961-1980			66%	
1981-1990		25%		
1991-2000	4%			
2001-2005	1%			
2006-2010	1%			
2011-2016	0%			

#### Source: 2016 Census

#### Housing Affordability

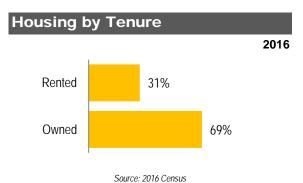
Median Multiple	2019	2020
Saskatoon	4.11	3.98
Lawson Heights	4.44	4.23

Note: Median Multiple of 3.0 & under is rated as "affordable"

Source: City of Saskatoon, Assessment & Taxation and RBC Economics Research

#### Housing Costs

	2016
Average Owner's Major Payments	\$1,279
Average Gross Rent	\$1,150
Source: 2016 Census	



High Rise Apt Condo	6	\$	159,400
Low Rise Apt Condo	4	\$	186,500
Semi-detached	1	\$	410,000
Semi-detached - two titles	0	\$	-
Single Family Dwelling	48	\$	409,742
Source: City of Saskatoon,	Assessment & Taxation		
Park Space			
2021	Hecta	ares	Acres

No. of Sales

7

2021	Hectares	Acres
Total Park Area	23.2	57.3
Population per Park Area	217.8	88.1

### Park Type: N - Neighbourhood D - District MD - Multi-district SU- Special Use I - Industrial

Meewasin	SU	15.4	38.1
Rochdale	Ν	7.8	19.2

Source: City of Saskatoon, Planning & Development

### LAWSON HEIGHTS

Voter <sup>•</sup>	Turn-out	(%)
Provincial	2007	68%
Federal	2008	54%
Civic	2009	29%
Federal	2011	56%
Provincial	2011	49%
Civic	2012	29%
Federal	2015	79%
Provincial	2016	35%
Civic	2016	32%
Federal	2019	74%
Provincial	2020	59%
Civic	2020	34%

#### Licensed Home-Based Businesses

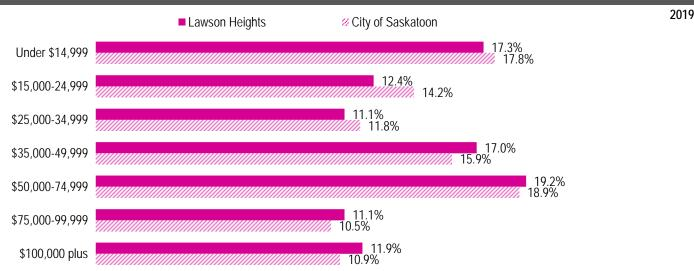
Electised Home-Dased Dusinesses						
		2019	2020			
Sa	skatoon	4958	5280			
Lawson	Heights	91	95			
Sou	Source: City of Saskatoon, Business License Program					
Labour Force						
			2019			
	Lawsor	n Heights	Saskatoon			
Labour Force Participation Rate		73.2%	70.1%			
Economic Dependency Ratio		15.9%	17.3%			
Median Total Income (personal)		\$42,740	\$40,670			
Provincial Index of Median Income (base=100)		109.20	103.90			
Canadian Index of Median Income (base=100)		113.30	107.80			

Source: Statistics Canada, Income Statistics Division, T1 Family File (T1FF) based on the final tax file, 2019

2016

Source: City of Saskatoon, City Clerk's office; Elections Saskatchewan; and Elections Canada

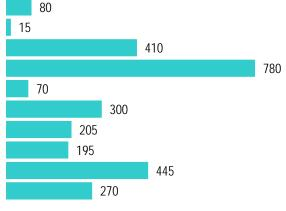
#### Personal Income



Source: Statistics Canada, Income Statistics Division, T1 Family File (T1FF) based on the final tax file, 2019

#### **Major Occupation**

Manufacturing-Utilities Natural resources - agriculture & related Trades-Transport-Equip operators and related Sale & Service Art-Culture-Recreation-Sport Education-Law Social-Community & Gov Health Natural-Applied sciences and related Business-Finance-Administration Management



Source: 2016 Census