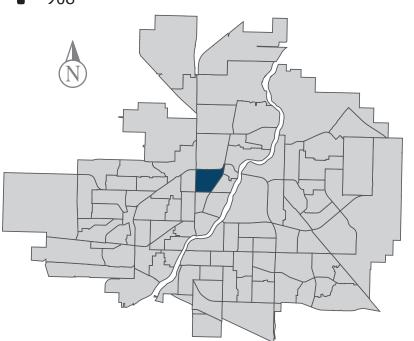
Kelsey-Woodlawn

MUNICIPAL WARD 1



Population 908



40th A Stree

Saskatchewan

Szumigalsk Park

Connaught Pl

Grey Place

우Aberdeen Pl

Minto Place

Stanley Pl

Avenue

38th

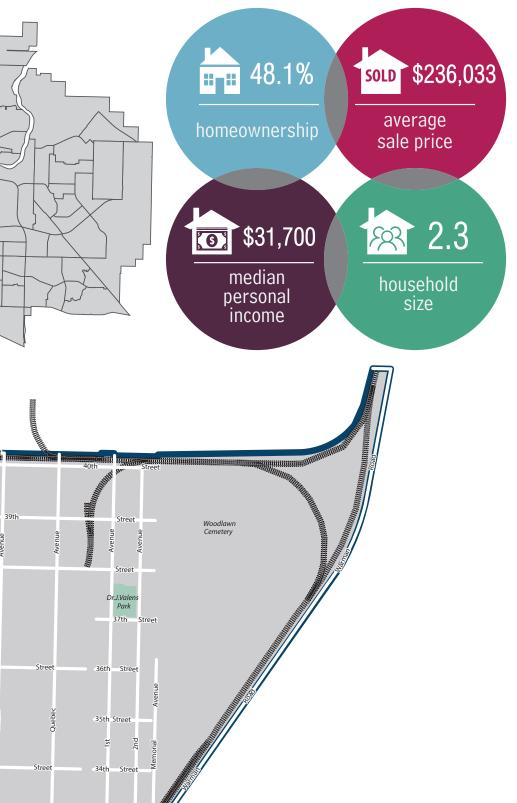
36th

34th

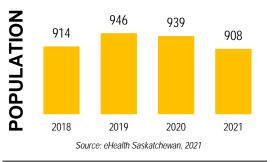
St. Michael

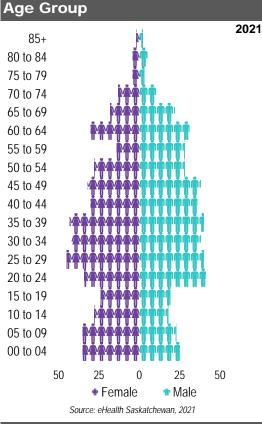
Communit

COMMUNITY QUICK FACTS



KELSEY-WOODLAWN





Ethnic Diversity

* Higher number indicates greater diversity	2016
Kelsey-Woodlawn	0.13
Saskatoon	0.45

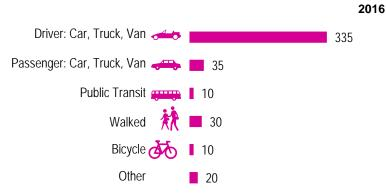
Source: 2016 Census

/lother	Tongue

Ν

Top Languages	2016
English	780
Tagalog (Pilipino, Filipino)	45
Spanish	20
Dene	10
Cree, n.o.s.	10

Mode of Travel to Work



Source: 2016 Census Long Form

harrad V/al

٦

F

ς

2019	2020
847	914
0.9	1.0
0.6	0.7
	847 0.9

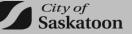
V - light vehicles (commercial & private) PV - private passenger vehicle		Source: SGI	
Education Level			
			2016
No Certificate/diploma/degree			155
High school certificate or equivalent			290
Apprentice/trades certificate/diploma			105
College/CEGEP/non-university cert./dip	ol.		85
University diploma or degree			105
Source: 2016	6 Census Long Form		
Postsecondary Enrolme	ent		
	2018	2019	2020
Saskatchewan Polytechnic	32	40	20
University of Saskatchewan	15	16	13

Source: Saskatchewan Polytechnic Administrative Office and University of Saskatchewan Registrar's Office

Enrolment by School

P- Saskatoon Public School	S - Greater Saskatoon Catholic Schools		
	2018	2019	2020
St. Michael School (s)	166	154	139

Source: 2016 Census



Household Structure

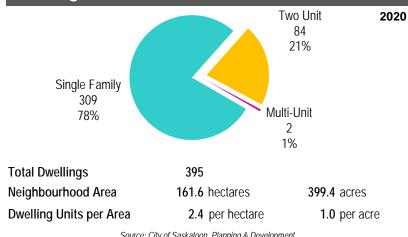
	2016
One-family households	175
Multiple-family households	10
Non-family households	205
Total lone-parent families	50
Total households	385
Household size	2.3

Source: 2016 Census

2016

2016

Dwelling Unit Count



Source: City of Saskatoon, Planning & Development

Real Estate Sales			
2020	No. of Sales	Avera	ge Price
Condo Townhouse	0	\$	-
High Rise Apt Condo	0	\$	-
Low Rise Apt Condo	0	\$	-
Semi-detached	1	\$	390,000
Semi-detached - two titles	4	\$	344,000
Single Family Dwelling	16	\$	199,418
Source: City o	f Saskatoon, Assessment & Taxation		

Park Space		
2021	Hectares	Acres
Total Park Area	3.3	8.1
Population per Park Area	277.3	112.2

Park Type: N - Neighbourhood D - District MD - Multi-district SU- Special Use I - Industrial

Dr J Valens	Ν	0.8	2.1
Szumigalski	D	2.4	6.0



Before 1960			58%
1961-1980		31%	
1981-1990	4%		
1991-2000	0%		
2001-2005	3%		
2006-2010	0%		
2011-2016	4%		

Source: 2016 Census

Housing Affordability

Median Multiple	2019	2020
Saskatoon	4.11	3.98
Kelsey-Woodlawn	2.80	2.61

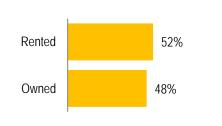
Note: Median Multiple of 3.0 & under is rated as "affordable"

Source: City of Saskatoon, Assessment & Taxation and RBC Economics Research

Housing Costs

	0040
	2016
Average Owner's Major Payments	\$1,176
Average Gross Rent	\$1,148
Source: 2016 Census	





Source: 2016 Census

Source: City of Saskatoon, Planning & Development

KELSEY-WOODLAWN

Voter	Turn-out (%)
Provincial	2007	68%
Federal	2008	30%
Civic	2009	21%
Federal	2011	32%
Provincial	2011	36%
Civic	2012	18%
Federal	2015	60%
Provincial	2016	22%
Civic	2016	36%
Federal	2019	61%
Provincial	2020	50%
Civic	2020	21%

Licensed Home-Based Businesses

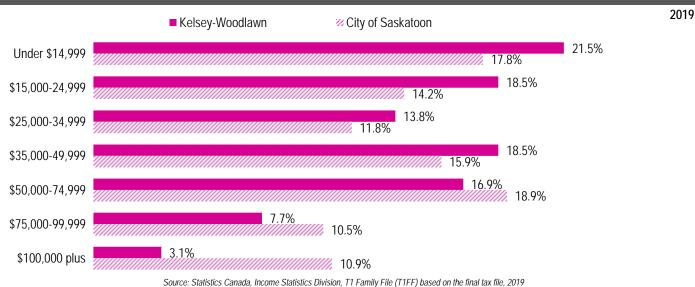
		2019	2020				
Sé	askatoon	4958	5280				
Kelsey-W	loodlawn	15	16				
So	ource: City of Sas	skatoon, Business	s License Program				
Labour Force							
			2019				
	Kelsey-V	Voodlawn	Saskatoon				
Labour Force Participation Rate	Kelsey-V	Voodlawn 65.0%	Saskatoon 70.1%				
Labour Force Participation Rate Economic Dependency Ratio	Kelsey-V						
•	Kelsey-V	65.0%	70.1%				
Economic Dependency Ratio	Kelsey-V	65.0% 28.2%	70.1% 17.3%				

Source: Statistics Canada, Income Statistics Division, T1 Family File (T1FF) based on the final tax file, 2019

2016

Source: City of Saskatoon, City Clerk's office; Elections Saskatchewan; and Elections Canada

Personal Income



Major Occupation

Manufacturing-Utilities 0 Natural resources - agriculture & related 10 Trades-Transport-Equip operators and related 140 Sale & Service 180 Art-Culture-Recreation-Sport 10 Education-Law Social-Community & Gov 25 20 Health Natural-Applied sciences and related 30 **Business-Finance-Administration** 40 Management 45

Source: 2016 Census