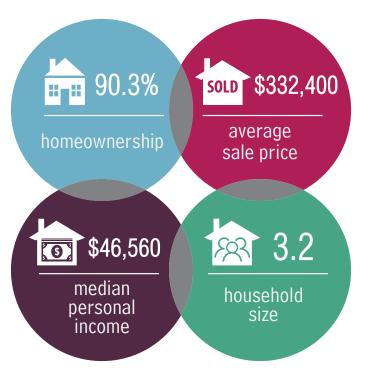
Hampton Village

MUNICIPAL WARD 4

Population 8,848

COMMUNITY QUICK FACTS





HAMPTON VILLAGE

8337 8670 8930 8848 2018 2019 2020 2021

Source: eHealth Saskatchewan, 2021

Age Group

Source: eHealth Saskatchewan, 2021

Ethnic Diversity

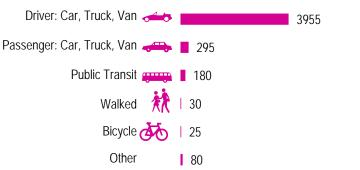
* Higher number indicates greater diversity	2016
Hampton Village	1.50
Saskatoon	0.45

Source: 2016 Census

Mother Tongue		
Top Languages	2016	
English	5460	
Tagalog (Pilipino, Filipino)	725	
Punjabi (Panjabi)	395	
Urdu	285	
Cebuano	130	
Bengali	105	

Mode of Travel to Work

2016



Source: 2016 Census Long Form

Registered Vehicles		
	2019	2020
Total (LV & PV)	4912	5289
Per Person	0.6	0.6
Saskatoon Per Person	0.6	0.7

LV - light vehicles (commercial & private) PV - private passenger vehicle Source: SGI

Education Level	
	2016
No Certificate/diploma/degree	635
High school certificate or equivalent	1580
Apprentice/trades certificate/diploma	605
College/CEGEP/non-university cert./dipl.	1250
University diploma or degree	1980

Source: 2016 Census Long Form

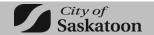
Postsecondary Enrolment			
	2018	2019	2020
Saskatchewan Polytechnic	131	168	103
University of Saskatchewan	219	224	251

Source: Saskatchewan Polytechnic Administrative Office and University of Saskatchewan Registrar's Office

Enrolment by School

P- Saskatoon Public School	S - Greater Saskatoon Catholic Schools		Catholic Schools
	2018	2019	2020
Ernest Lindner School (p)	648	732	732
St. Lorenzo Ruiz School (s)	507	532	560

Source: Saskatoon Public School Division & Greater Saskatoon Catholic Schools



Household Structure 2016 One-family households 1995 Multiple-family households 115 Non-family households 515 Total lone-parent families 265 Total households 2620 Household size 3.2

Source: 2016 Census

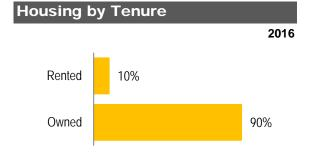
Age of Dwelling 2016 Before 1960 0% 1961-1980 0% 1981-1990 0% 1991-2000 1% 2001-2005 2% 2006-2010 34% 2011-2016 63%

Source: 2016 Census

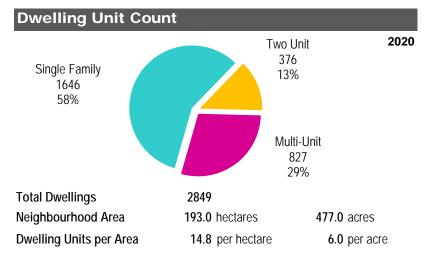
Housing Affordability		
Median Multiple	2019	2020
Saskatoon	4.11	3.98
Hampton Village 4.06 4.0		4.04
Note: Median Multiple of 3.0 & under is rated as "affordable"		

Source: City of Saskatoon, Assessment & Taxation and RBC Economics Research

Housing Costs	
	2016
Average Owner's Major Payments	\$1,928
Average Gross Rent	\$1,344
Source: 2016 Census	



Source: 2016 Census



Source: City of Saskatoon, Planning & Development

Real Estate Sales		
2020	No. of Sales	Average Price
Condo Townhouse	43	\$ 246,923
High Rise Apt Condo	0	\$ -
Low Rise Apt Condo	17	\$ 183,112
Semi-detached	0	\$ -
Semi-detached - two titles	2	\$ 305,750
Single Family Dwelling	114	\$ 387,372

Source: City of Saskatoon, Assessment & Taxation

Park Space			
2021	Hectares	Acres	
Total Park Area	23.6	58.3	
Population per Park Area	375.0	151.8	

Park Type: N - Neighbourhood D - District MD - Multi-district SU- Special Use I - Industrial

Al Anderson	N	7.7	19.1
Anita Langford	N	6.0	14.9
C Jack MacKenzie	N	1.3	3.2
Draggins Car Club	N	5.5	13.5
Hampton Village Square	SU	0.5	1.2
Paul Mostoway	N	1.6	4.0
Rendall	N	0.3	0.7
Rik Steernberg	N	0.7	1.7

Source: City of Saskatoon, Planning & Development

HAMPTON VILLAGE

Voter T	urn-ou	t (%)
Provincial	2007	73%
Federal	2008	40%
Civic	2009	36%
Federal	2011	70%
Provincial	2011	43%
Civic	2012	54%
Federal	2015	67%
Provincial	2016	36%
Civic	2016	29%
Federal	2019	59%
Provincial	2020	50%
Civic	2020	19%

Source: City of Saskatoon, City Clerk's office; Elections Saskatchewan; and Elections Canada

Licensed Home-Based Businesses			
	2019	2020	
Saskatoon	4958	5280	
Hampton Village	194	205	

Source: City of Saskatoon, Business License Program

Labour Force		
		2019
	Hampton Village	Saskatoon
Labour Force Participation Rate	83.6%	70.1%
Economic Dependency Ratio	9.7%	17.3%
Median Total Income (personal)	\$46,560	\$40,670
Provincial Index of Median Income (base=100)	118.90	103.90
Canadian Index of Median Income (base=100)	123.50	107.80

Source: Statistics Canada, Income Statistics Division, T1 Family File (T1FF) based on the final tax file, 2019

