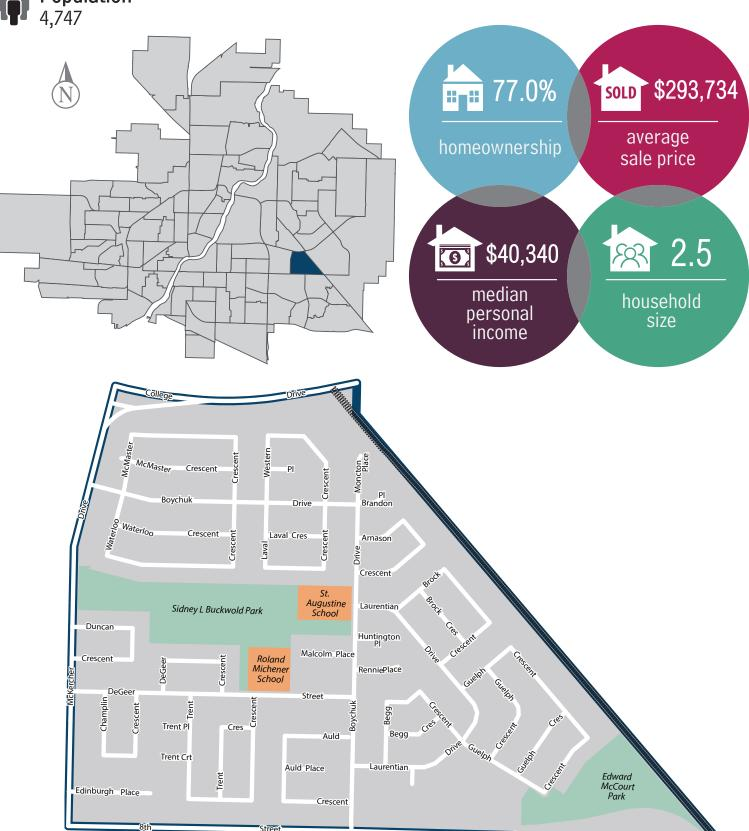
College Park East

MUNICIPAL WARD 8



Population 4,747

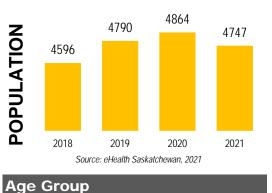


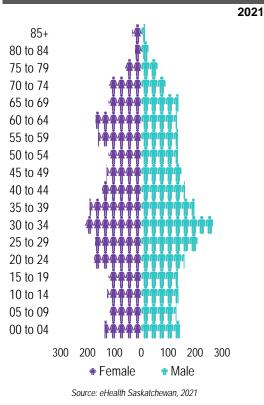
8th

Street

COMMUNITY QUICK FACTS

COLLEGE PARK EAST



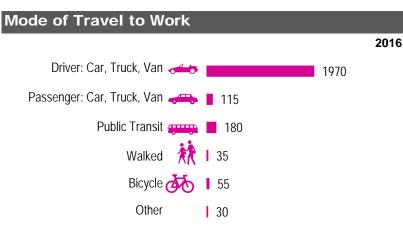


Ethnic Diversity

* Higher number indicates greater diversity	2016
College Park East	0.50
Saskatoon	0.45

Source: 2016 Census

Mother Tongue	
Top Languages	2016
English	3315
Urdu	125
French	90
Gujarati	75
Mandarin	70
Cantonese	65
Tigrigna	60
Source: 2016 Census	



Source: 2016 Census Long Form

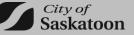
Registered Vehicles		
	2019	2020
Total (LV & PV)	3024	3207
Per Person	0.6	0.7
Saskatoon Per Person	0.6	0.7
LV - light vehicles (commercial & private) PV - private passenger vehicle		Source: SGI
Education Level		
		2016
No Certificate/diploma/degree		375
High school certificate or equivalent		1140
Apprentice/trades certificate/diploma		330
College/CEGEP/non-university cert./dipl.		625
University diploma or degree		1095
Source: 2016 Census Long Form	1	
Postsecondary Enrolment		
2018	2019	2020
Saskatchewan Polytechnic 65	75	64
University of Saskatchewan 214	222	215

Source: Saskatchewan Polytechnic Administrative Office and University of Saskatchewan Registrar's Office

Enrolment by School

_			
P- Saskatoon Public School	S - Greater Saskatoon Catholic Schools		
	2018	2019	2020
Roland Michener School (p)	209	207	198
St. Augustine School (s)	214	225	201

Source: Saskatoon Public School Division & Greater Saskatoon Catholic Schools



Average Price

-

113,794

324,996

324,875

_

\$ \$

\$

\$

\$

\$

Household Structure

	2016
One-family households	1130
Multiple-family households	20
Non-family households	530
Total lone-parent families	160
Total households	1675
Household size	2.5

Dwelling Unit Count

Real Estate Sales

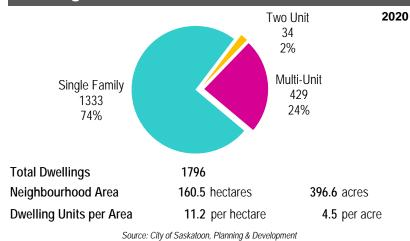
Condo Townhouse

High Rise Apt Condo

Low Rise Apt Condo

Semi-detached

2020



Source: 2016 Census

Age of Dwelling

Before 1960	2%	
1961-1980		84%
1981-1990	11%	
1991-2000	2%	
2001-2005	1%	
2006-2010	1%	
2011-2016	1%	

2016

Source: 2016 Census

Housing Affordability

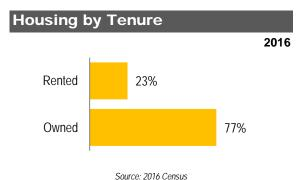
Median Multiple	2019	2020
Saskatoon	4.11	3.98
College Park East	3.93	3.76

Note: Median Multiple of 3.0 & under is rated as "affordable"

Source: City of Saskatoon, Assessment & Taxation and RBC Economics Research

Housing Costs

	2016
Average Owner's Major Payments	\$1,188
Average Gross Rent	\$1,061
Source: 2016 Census	



Source: City of Saskatoon, Planning & Development

Semi-detached - two titles Single Family Dwelling 51 Source: City of Saskatoon, Assessment & Taxation Dark Spac

Park Space		
2021	Hectares	Acres
Total Park Area	16.6	41.1
Population per Park Area	285.7	115.6
Dark Turra N. Malakharusharad, D. District		

No. of Sales

0

0

9

1

0

Park Type: N - Neighbourhood D - District MD - Multi-district SU- Special Use I - Industrial

Edward McCourt	D	6.0	14.8
Sidney L Buckwold	Ν	10.6	26.2

COLLEGE PARK EAST

Voter	Turn-out	(%)
Provincial	2007	72%
Federal	2008	54%
Civic	2009	30%
Federal	2011	53%
Provincial	2011	55%
Civic	2012	36%
Federal	2015	75%
Provincial	2016	47%
Civic	2016	35%
Federal	2019	70%
Provincial	2020	60%
Civic	2020	32%

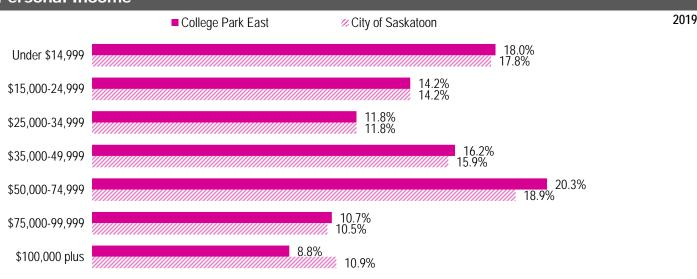
Licensed Home-Based Businesses

		2019	2020	
Sa	iskatoon	4958	5280	
College P	ark East	97	97	
Sol	urce: City of Sa	skatoon, Busines	s License Program	
Labour Force				
			2019	
	College	Park East	Saskatoon	
Labour Force Participation Rate		71.1%	70.1%	
Economic Dependency Ratio		17.2%	17.3%	
Median Total Income (personal)		\$40,340	\$40,670	
Provincial Index of Median Income (base=100)		103.00	103.90	
Canadian Index of Median Income (base=100)		107.00	107.80	

Source: Statistics Canada, Income Statistics Division, T1 Family File (T1FF) based on the final tax file, 2019

Source: City of Saskatoon, City Clerk's office; Elections Saskatchewan; and Elections Canada

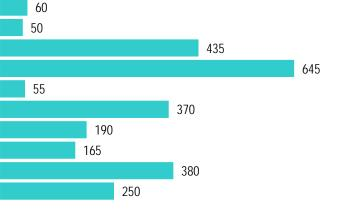
Personal Income



Source: Statistics Canada, Income Statistics Division, T1 Family File (T1FF) based on the final tax file, 2019

Major Occupation

Manufacturing-Utilities Natural resources - agriculture & related Trades-Transport-Equip operators and related Sale & Service Art-Culture-Recreation-Sport Education-Law Social-Community & Gov Health Natural-Applied sciences and related Business-Finance-Administration Management



2016

Source: 2016 Census